CREDIT PROFILE OF SPAREBANK 1 SR-BANK

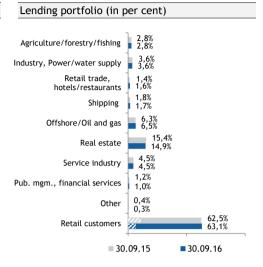
27 October 2016

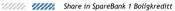
SpareBank 1 SR-Bank is a Norwegian regional savings bank rated A1 / A-

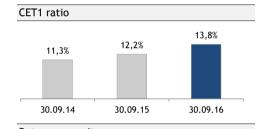
SpareBank 1 SR-Bank in brief

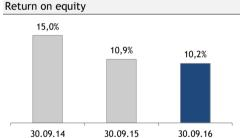
- SR-Bank is a Norwegian bank concentrating on the market in the Southwestern region of Norway. The Bank traces its roots to 1839 and business lines focus mainly on traditional savings and mortgages
- SR-Bank is the market leader with about 40% market share. Our market share is underpinned
 by strong brand recognition and local presence and in recent years our presence has
 continued to grow in the adjacent Hordaland and Agder counties
- SR-Bank has three principal business areas: Retail Division, Corporate Division and Capital
 Markets Division. In addition, three fully owned subsidiaries, specialize in real estate
 brokerage, asset management and lease financing. SR-Bank is also the owner of the covered
 bond institution SR-Boligkreditt and a joint owner of the covered bond institutions,
 SpareBank 1 Boligkreditt and SpareBank 1 Naeringskreditt
- SR-Bank operates as an independent financial institution within the SpareBank 1 Alliance.
 The Alliance was formed in 1996 as a strategic partnership with six other regional
 Norwegian banks in order to realize synergies with regards to expenses, IT solutions,
 marketing and branding
- SR-Bank's long-term rating is A1/A- and short term rating is P-1/F2 from Moody's and Fitch.
 SR-Bank's outlook is negative from Moody's and stable from Fitch

Key figures	30.09.2016	30.09.2015	2015	2014	2013
Net interest margin (%)	1,47	1,42	1,42	1,45	1,42
Net loans to customers (BNOK)	157	152	155	142	120
Impairment losses on loans (%)	0,53	0,21	0,28	0,20	0,11
Total assets (BNOK)	193	192	192	175	157
Total Equity (BNOK)	17,7	16,4	16,9	15,4	14,1
Income statement (MNOK)	30.09.2016	30.09.2015	2015	2014	2013
Net interest income	2.138	1.915	2.593	2.404	2.119
Net commission and other income	1.088	1.160	1.532	1.732	1.824
Net investment income	515	317	304	778	555
Total Income	3.741	3.392	4.429	4.914	4.498
Total operating expenses	1.492	1.495	1.863	2.056	2.019
Operating Profit	2.249	1.897	2.566	2.858	2.479
Impairment Losses	616	228	420	257	132
Net Profit	1.326	1.304	1.746	2.095	1.860









SR-Bank operates in an attractive region of one of Europe's strongest economies

Market characteristics

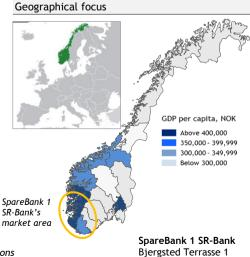
- The Norwegian economy remains one of the strongest globally, by a number of key metrics;
 - Government surplus expect to be equivalent to 9% of GDP
 - Registered unemployment rate of 2.8%
 - GDP growth of 1.0% in 2015, expected 0.9% in 2016
 - Sovereign wealth fund exceeding 200% of GDP
 - Second highest GDP per capita in Europe
- SR-Bank's principal regions, Rogaland, Hordaland and Agder are all part of the Southwestern region.
 This region is one of Norway's most populous, containing 25% of the country's population
- Stavanger, the regional capital of Rogaland and SR-Bank's headquarters, is the centre of the Norwegian oil industry. The petroleum sector is simplifying processes and reducing costs to increase profitability with lower oil prices. This released capacity, helped by low interest rates and a weak exchange rate, will contribute to growth in traditional export industries and other sectors
- In addition to the strong commercial development in the region, government infrastructure investments continue to remain significant and are planned to reach 100 - 150 BNOK within the next years



Dag Hjelle Head of Treasury Tel: +47 51 50 94 37 dag.hjelle@sr-bank.no



Stian Helgøy Investor Relations Tel: +47 906 52 173 stian.helgoy@sr-bank.no



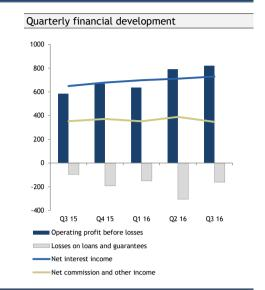
NO-4066 Stavanger

CREDIT PROFILE OF SPAREBANK 1 SR-BANK

27 October 2016

SpareBank 1 SR-Bank is a Norwegian regional savings bank rated A1 / A-

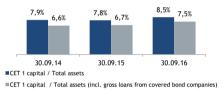
Financial highlights	Measure	30.09.2016	2015	2014
Good earnings from underlying operations and good cost control	Pre-tax profit (MNOK)	1.633	2.146	2.601
	Net interest margin (%)	1,47	1,42	1,45
	Return on equity after tax (%)	10,2	10,8	14,2
Moderate write-downs on loans and impaired loans	Impairment losses on loans and guarantees (% of gross loans)	0,53	0,28	0,20
Continued focus on cost structure and efficiency	Cost ratio	39,9	42,1	41,8
SR-Bank has experienced a solid growth in customers underpinned by strong brand recognition and local presence	Annual growth in loans to customers, gross	0,1	5,4	4,7
	Annual growth in deposits from customers (%)	-2,0	9,8	13,7
Strong capital generation allowed an improved CET 1 while increase in balance sheet	Total assets on balance sheet (BNOK)	193	192	175
	CET 1 capital ratio (%)	13,8	13,3	11,5

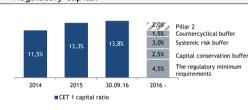


SR-Bank displays high solidity

Solvency "Leverage ratio" Regulatory capital



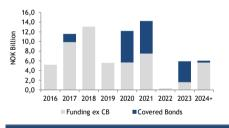


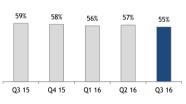


Annual funding maturity

Deposit to loan ratio

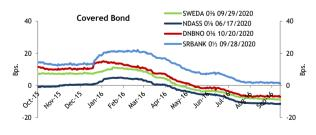
Impairment losses







SR-Bank's outstanding bonds offer pick-up to Nordic peers





Issuer / Ticker	Coupon	Amount	Maturity	ISIN
SR-Bank / SRBANK	3,500%	EUR500mn	27-March-2017	XS0762421195
SR-Bank / SRBANK	2,000%	EUR500mn	14-May-2018	XS0853250271
SR-Bank / SRBANK	2,125%	EUR500mn	27-February-2019	XS0965489239
SR-Bank / SRBANK	2,125%	EUR500mn	03-February-2020	XS0876758664
SR-Bank / SRBANK	2,125%	EUR750mn	14-April-2021	XS1055536251
SR-BOL / SRBANK	0,500%	EUR500mn	28-September-2020	XS1297977115
SR-BOL / SRBANK	0,125%	EUR750mn	8-September-2021	XS1429577791
SR-BOL / SRBANK	0,750%	EUR500mn	18-January-2023	XS1344895450